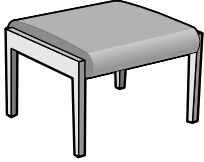
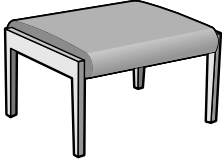


# Vista Seating Collection

	Description	Dimensions
	Single seat bench Model No. SVB-21	Width 24 Depth 25 Seat Height 18 Seat Width 21 Arm Height N/A Com YD 1 Ship Weight 24 Cubic Feet 8

	COM					
	1	2	3	4	5	6
SVB-21	830	880	930	980	1031	1084

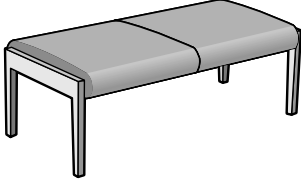
Options: • CAL 133 \$45.00

	Description	Dimensions
	Bariatric single bench Model No. SVB-31	Width 34 Depth 25 Seat Height 18 Seat Width 31 Arm Height N/A Com YD 1.5 Ship Weight 34 Cubic Feet 10

	COM					
	1	2	3	4	5	6
SVB-31	1129	1206	1284	1364	1446	1526

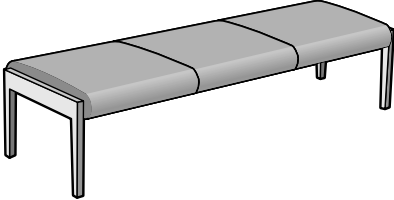
Options: • CAL 133 \$70.00

# Vista Seating Collection

	Description	Dimensions
	Two seater bench Model No. SVB-42	Width 45 Depth 25 Seat Height 18 Seat Width 42 Arm Height N/A Com YD 2 Ship Weight 42 Cubic Feet 14

	COM					
	1	2	3	4	5	6
SVB-42	1223	1321	1423	1525	1629	1736

Options: • CAL 133 \$90.00

	Description	Dimensions
	Three seater bench Model No. SVB-63	Width 66 Depth 25 Seat Height 18 Seat Width 63 Arm Height N/A Com YD 3 Ship Weight 60 Cubic Feet 20

	COM					
	1	2	3	4	5	6
SVB-63	1652	1799	1950	2102	2258	2415

Options: • CAL 133 \$135.00